Reports can export client data in several file formats using *Export Report Document* included in the *RW CAREWare Report Viewer*. CAREWare has several reports already created as well as custom reports.

Here are instructions for pre-built reports in CAREWare.

<u>Here</u> are instructions for basic custom reports.

Here are instructions for advanced custom reports.

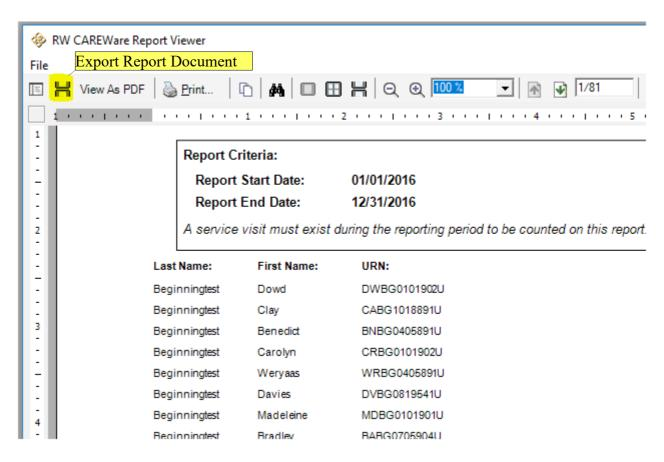
Here are instructions for the RSR report.

Here are instructions for the ADR report.

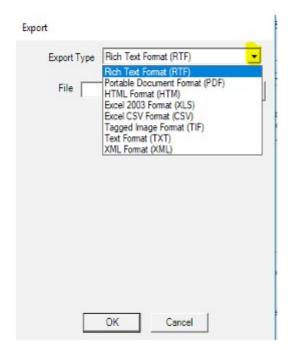
Here are instructions for the RDR report.

Once a report is generated, the RW CAREWare Report Viewer will display the results.

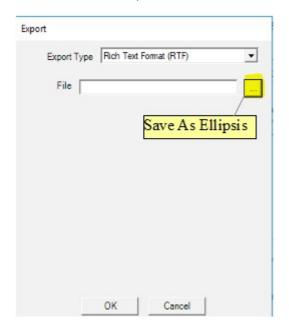
1. Click Export Report Document.



2. Click the drop down for Export Type.



3. Click the Save As Ellipsis.



- 4. Enter a *File Name*.5. Click *Save*.
- 6. Click OK.